

DISCLAIMER

This presentation is not an offer or an invitation to sell or exchange securities, or a recommendation to subscribe, buy or sell Icade securities.

Distribution of this document may be restricted in certain countries by legislation or regulations. As a result, any person who comes into possession of this document should familiarise themselves and comply with such restrictions. To the extent permitted by applicable law, Icade excludes all liability and makes no representation regarding the violation of any such restrictions by any person.





Introduction

- 1 Post COVID-19 crisis: What have we delivered?
- 2 Office: Creating value in the post COVID-19 world
- 3 Healthcare: Growing investment pipeline & liquidity
- 4 Property Development: Growth roadmap
- **5** Low-carbon strategy: How to accelerate?
- 6 Financial roadmap

Conclusion







CHAIRMAN'S INTRODUCTION

Happy to see you again!

The COVID-19 crisis may not be over: Icade is more than resilient

Icade's board & main shareholders are fully supportive

Board is revisiting yearly the strategy to adapt to any changes in the market environment





CEO'S INTRODUCTION

I confirm: it's nice to see you again!

COVID-19 crisis: what have been the impacts, delays? More interesting: where are the opportunities?

Current strategic plan: do we need any further changes?

What is our medium-term outlook?





1. ICADE CURRENT STRATEGIC PLAN (NOV. 2020)

Property Investment

Resumption of asset rotation, liquidity of Icade Santé



A revised development pipeline with more precommitments



Funding Icade Santé

LTV ratio

Property
Development
&
Land bank

A potential for residential development on part of our land bank

Expansion in Residential Property Development (capital allocation still capped at 10%)



- Adapting strategy, business mix and risk profile to the current situation
- Being ready to seize the opportunities deriving from the crisis

ICADE

2. 2021: WHAT DID WE ACHIEVE? (1/2)

Office Property Investment

A record year in terms of new leased space⁽¹⁾

• 217,000 sq.m: total floor area of new leases YTD including acquisitions & completions; excluding renewals

Continued dynamic asset rotation

- Disposals: **€507**m⁽²⁾; **+10.8**% premium to 12/2020 GAV
- Value add acquisitions: **€243**m

Value creating pipeline

• 4 major completions (>115,000 sq.m; value creation: €232m)

Healthcare Property Investment

Steady GRI growth

€239m as of September 2021, **+6.6**% (+0.5% LFL)

WALB up due to a significant renewal

10 leases renewed for another 12 years with Ramsay Santé representing c.€38 m in headline rental income

Sustained portfolio growth in France & abroad

- 2021 investment volume: **c.**€**600** m on a FY basis
- **Spain** as a new country in the portfolio



ICADE

2. 2021: WHAT DID WE ACHIEVE? (2/2)

Property Development

Strong business momentum in Q3 2021

• Economic revenue up C.+55% to €776 (+31% vs. Q3 2019)

Market share conquest trend

Housing orders: +39% vs. Q3 2020 and +17% vs. Q3 2019 outperforming the market (-12%)

Teams dedicated to transforming the city







CSR

Low-carbon strategy ramping up

Carbon footprint reduction -18% 2020 vs. 2019

Confirmation of the leading position from ESG rating agencies

Icade: 1st in the ranking of the most virtuous companies

Financial items

2021 NCCF expected to return to 2019 level

Sound debt indicators

Sustainable finance ramping-up

Transformation of the €600m 2021 bond into Green bond(1)

2021 PRIORITIES WELL ON TRACK

First 11 months in line with the execution of the strategic plan

Office Investment

- Disposal plan carried out as scheduled
- Replenished & more secured development pipeline with more pre-lets
- Strong volume of new leases & renewals during the period

Property Development

- Roadmap's implementation well underway
- Proactive adaptation to changes in demand & housing solutions in tune with the market



Healthcare Investment

Further growth & international expansion with investments c.€510m

IPO: postponed due to unfavourable market conditions



Guidance increased in July

2021 Group NCCF per share Up ≈+6%, excluding impact of 2021 disposals⁽¹⁾ ≈+3% including impact of 2021 disposals

2021 dividend

Up +3%

Payout ratio in line with 2020 (83%) + distribution of part of the gains on disposals

Healthcare Property Division

NCCF target at €251m



The Investor Day is the opportunity for Icade to provide an update on our Strategic Plan







A RECOVERING MARKET FAVOURABLE TO HIGH-QUALITY ASSETS...

Paris Region Office Market

Take-up is picking-up with new standards

2021 expected take-up

1.7m sq.m +20% vs. 2020 -26% vs. 10-year average **Transactions are back**

≈50

Expected transactions >5,000 sqm in 2021

75%

Number of transactions <10,000 sgm over 2021 9 months

Stable headline rents for new office space despite rising vacancy across all markets

(markets closest to their 10-year average take-up)

Regional Office Markets

Dynamic markets for Icade in Lyon & Marseille



+20%/+3%

Expected 2021 take-up vs. 2020

+0.3 pp

Change in vacancy rate since 2020 in Lyon (down in Marseille)

+6%

YoY increase in Prime rent in La Part-Dieu & EuroMed

Investments Markets

Selective investors with a focus on core assets



>€26bn

expected investments in 2021 c.-10% YoY (€15bn over 9 months) 76%

Core investments for Offices in the Paris region in 2021 9 months

43%

Share of foreign investors up (+8 pps for N. Americans at 22% & return of Korean investors)



... that will benefit to Icade

ICADE OFFICE LEASING ACTIVITY: 2021, A VERY STRONG YEAR

A strong asset management activity

>140,000 sq.m

total floor area of leases signed or renewed YTD

New leases signed

Renewals **c.72,000** sq.m **c.68,000** sq.m

i.e. **€35**m

in annualised headline rents

Icade very active on major transactions with 2 new signatures of >10k sq.m leases⁽³⁾

vs. 9 transactions above 10k sq.m reported in the whole Paris region in 2021⁽²⁾

A record year in terms of new leased space (over the past 5 years)

217,000 sq.m

total floor area of new leases YTD(1)

- Excluding renewals
- Including acquisitions, completions & new leases starting in 2021

i.e. **€65**m

in annualised headline rents

2 opportunistic acquisitions fully let

4 major completions in 2021: >115,000 sq.m, 80% occupancy rate



ORLY-RUNGIS BUSINESS PARK (Val-de-Marne) 19,400 sq.m of new leases YTD(1) in the Orly-Rungis business park



PARKVIEW, Villeurbanne (Rhône)

Park View financial occ. rate: 87% +31 pps over 9 months

Acquisition, development and letting: all teams fully committed to delivering

⁽¹⁾ Lease start date in 2021 or acquisition of the property in 2021

⁽³⁾ PariSanté Campus – 14k sq.m in Fresk, Schneider Electric - 16k sq.m in Edenn

ICADE

ASSET ROTATION: ICADE ACTIVE & SUCCESSFUL

A successful disposal plan, investor appetite confirmed

€507m

Total YTD 2021 disposals

(**€45**m under preliminary agreement)

4.7% Average cap rate

+10.8%

Average premium to GAV as of December 31, 2020 (+4.6% to GAV as of 12/31/2019)



MILLÉNAIRE 1
Paris 19th district
29,000 sq.m
Financial occupancy
rate 100%



Villejuif (Val-de-Marne)
20,000 sq.m

Financial occupancy
rate 100%



SILKY WAY
Lyon (Rhône)
36,600 sq.m
Financial occupancy
rate 100%



5,000 sq.m
Financial occupancy
rate 100%

Opportunistic Value Add investments

€243m

Initial investment

100% leased



LE PRAIRIAL
Nanterre (Hauts-de-Seine)
13,400 sq.m
Financial occupancy rate
100%



Le Plessis-Robinson (Hauts-de-Seine)
64,700 sq.m
Financial occupancy rate

ÉQUINOVE

100%

French Ministry of the Interior and Renault

Potential for redevelopment after the tenants leave

Value creation to be generated



PORTFOLIO ROTATION: A STRONG FIVE-YEAR TRACK RECORD

€3.0b∩ in cumulative disposals since 2016, fully reinvested in the portfolio (acquisitions & developments)



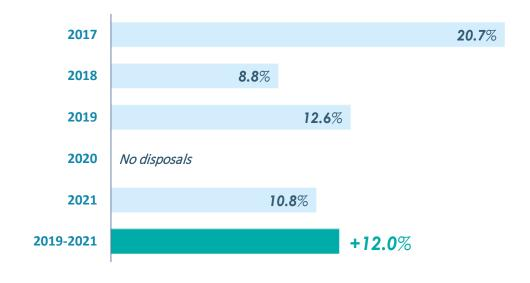
TOTAL INVESTMENTS SINCE 2016: €3.5bn

TOTAL DISPOSALS SINCE 2016: €3.0bn

Disposals completed on average 12% above appraised value

Difference between sale price and appraised value

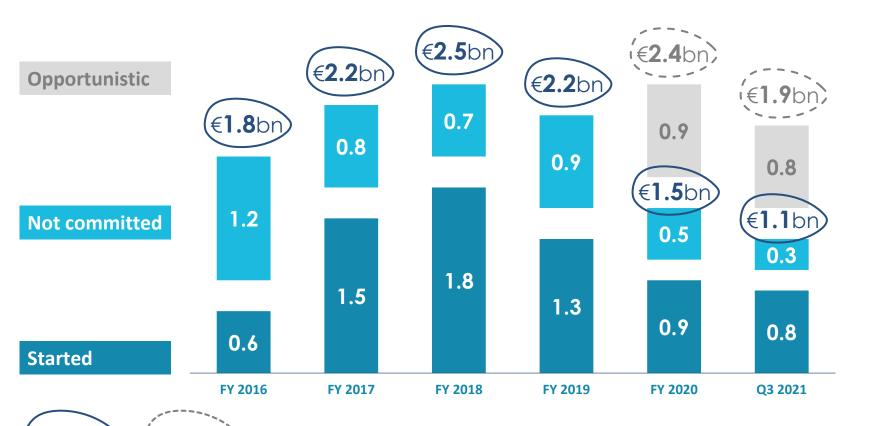
(difference vs. appraised value as of 12/31 before the sale, in %)



- From land bank to Core buildings: our DNA
- Creating value, generating capital gains and recycling capital: our business model

CADE

OFFICE DEVELOPMENT PIPELINE: REFUELED UP TO c.€2bn, ADAPTED TO NEW MARKET ENVIRONMENT



- A sound track record:
 23 projects completed since Q4
 2016 (€1.8bn total investment)
- A secured launched Pipeline: <10% of portfolio value
- Potential opportunistic developments: +/- €0.8bn (pre-let, turnkey, etc.)



i.e. a potential pipeline up to C.€2 □ □



Confirmed +

Opportunistic

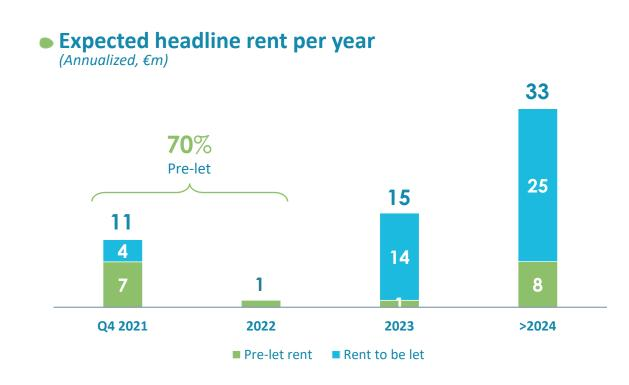
Development pipeline: the volume is there

Confirmed



AN ATTRACTIVE PIPELINE: A SIGNIFICANT POTENTIAL FOR VALUE CREATION

	STARTED	NOT COMMITTED	TOTAL
#projects	8	6	14
Investment ⁽¹⁾	€0.8bn	€0.3bn	€1.1 bn
Estimated value at completion	€1.0bn	€0.4bn	€1.4 bn
Area (sq.m)	113,000	57,000	170,000
Potential rent (annualized)	€43m	€17m	€61 m
Yield on Cost ⁽²⁾	5.3%	5.3%	5.3%



- The value creation is there
- Attractive YoC of 5.3%
- 2 projects to be completed by the end of 2022, 70% pre-let
- Double-digit equity IRR



4 COMPLETIONS IN 2021⁽¹⁾: PRE-LET AT **80**%, HIGHEST TECHNICAL & ENVIRONMENTAL STANDARDS

4 completions

€791m

Total investment as of September 30, 2021

€47m⁽²⁾

Expected annual rental income

29%

Development margin

>115,000 sqm

€232m(2)

Expected value creation

€959m

Gross Asset value as of June 30, 2021

80%

Occupancy rate



ORIGINE – Nanterre (Hauts-de-Seine) 65,000 sqm
Occupancy rate: 79% (tenant: Technip Energies)
Certifications: HQE Excellent, LEED Gold, BREEAM
Excellent, WELL Core & Shell Silver, E+C- E3C2,

BiodiverCity or WiredScore Platinum



WEST PARK 4 – Nanterre (Hauts-de-Seine) 16,000 sqm

Occupancy rate: 100% (tenant: Groupama)

Certifications: HQE Excellent, BREEAM Very Good,

BBC-Effinergie label



LATÉCOÈRE – Toulouse 13,000 sqm

Occupancy rate: 100% (tenant: Latécoère)

Certifications: BREEAM Excellent



FRESK - Paris/Issy-les-Moulineaux (Hauts-de-Seine) 20,500 sqm

Occupancy rate: 67% (tenant: PariSanté Campus)

Certifications: HQE High Performance, BREEAM Very Good



- 2021 Value creation: c.30% development margin €232 m
- c. €40 m additional rent secured

2021

completions

that create

value



BUSINESS CASE #1 - FRESK: VALUE CREATION IN PARIS 15 / ISSY-LES-MOULINEAUX

Refurbishment with creation of additional rental space

Before refurbishment



After refurbishment







Q4 2016

Acquisition of Parissy Fully let to Technicolor (expected departure at lease end)

Gross Initial Yield: 6.3% Annual rent: **€9.5**m Acquisition price: **€149.9**m

Floorspace: 18.200 sq.m

Q4 2018 **Q1 2019**

Tenant departure Planning permission Beginning of granted refurbishment works

O4 2021

Completion 67% pre let A new cluster for research, innovation, training, and entrepreneurship in the field of digital health in Paris

- 20,600 sq.m of new offices (creation of 2,400 sq.m vs. historical building)
- **67**% pre-let to PariSanté Campus for 9 years
- Excellent public transportation access:







Works (







- Potential annual rent: €11.2m (c.+20% vs. acquisition)
- Expected value creation: c.€30m
- YoC: c.5%
- Equity IRR at completion: >10%





BUSINESS CASE #2 - EDENN: VALUE CREATION AT LES TERRASSES DE NANTERRE

 Redevelopment of Defense 2 into EDENN, with rental space doubled

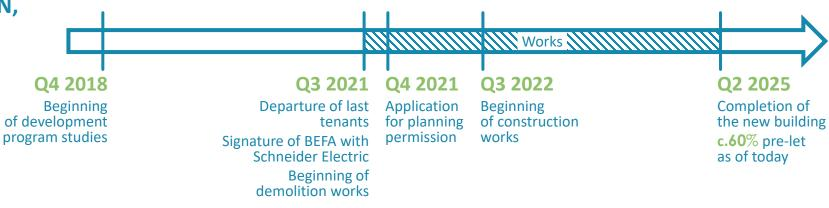
rental space doubled

Current Future









- 30,600 sq.m of new offices in Nanterre (+15,000 sq.m vs. historical building Defense 2 built in 1981)
- Best-in-class environmental labels and certifications (HQE with an Excellent rating, BREEAM with an Excellent rating, E+C-, Platinum-level LEED, BBCA, OsmoZ, R2S).
- c.60% pre-let to Schneider Electric for 9 years at completion (Q2 2025)
- Excellent public transportation access:









- Potential rent: €12.8m (x3.7 vs. Defense 2)
- Total investment: c. €225m / YoC: 5.7%
- Expected value creation: €[50-60]m
- Equity IRR: 10-12%



BUSINESS CASE #3 – ICADE LAND BANK: SIGNIFICANT POTENTIAL FOR VALUE CREATION

Leveraging our land bank(1)



Synergy toward urban regeneration in Epinay-sur-Seine

- Legacy residential sold to leade Promotion
- 1,455 housing units to be developed in the coming decade



M Life project in Marseille Euromed

- Part of office land bank converted into residential project
- 129 housing units
- Completion in Q1 2024

- Development by Icade Promotion of c.3,000 housing units on our land bank (c.200k sq.m)
- Expected revenue: €518m⁽²⁾ of which €420m remain to be captured (by Icade Promotion)
- Land bank: 877,000 sq.m available for future developments (office and/or residential)
- Valuation: **€0.1**bn, significantly below market level



OFFICE CONCLUSION

Office letting market is recovering, rents are close to stable

Liquidity for core office buildings is very strong and will continue to be

Development projects continue to deliver high level of value creation

Combining:

- Efficient asset management activity
- Active rotation within the portfolio
- Attractive development pipeline
- Flexibility with our land bank

Icade's Office portfolio will continue to deliver an attractive total return





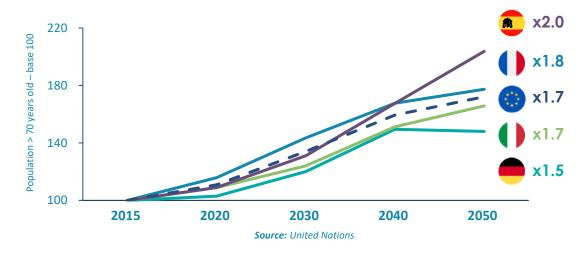




VERY FAVOURABLE INVESTMENT DYNAMICS...

- A resilient market fuelled by favourable demographic trends
 - Sound demographic fundamentals: ageing population across Europe
 - Constantly growing healthcare expenses in Europe
 - Higher healthcare expenses for elderly people
 - Supportive environmental factors

Ageing population across Europe



A real estate asset class with infra-like components



Essential service to community



Asset-based business model



A market with significant regulatory, investment and human resources requirements



Stable and predictable cash flows



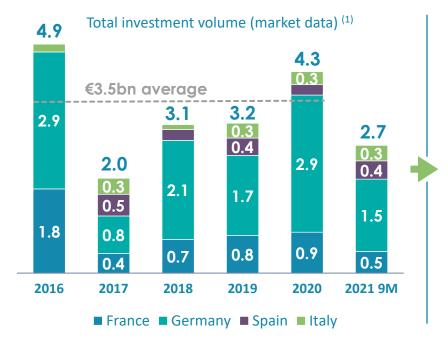
Government-funded: downside protection and resiliency

The asset class is essential, resilient and fuelled by favourable long-term demographic trends

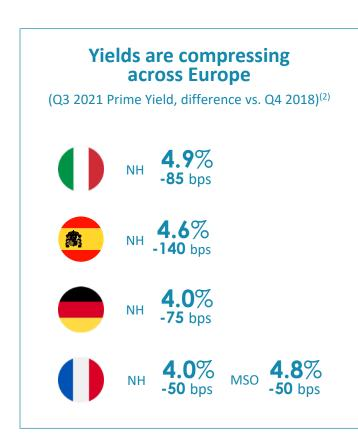


SUSTAINED ACTIVITY IN ICADE SANTÉ'S FOUR PRIORITY MARKETS

Average €3.5bn annual investment recorded across our 4 countries over 2016-2020



- France: stable volumes mostly dependent on sale & leasebacks with leading operators
- Germany: a deep and attractive market, though fragmented
- Spain: a market bolstered by new appetite of international investors and large operators
- Italy: volumes tied to selective transactions and a limited number of specialised investors



- A competitive market where Icade stands out thanks to strong partnerships with local operators
- Prime yield compression in Europe, confirming the appeal of the healthcare real estate asset class, is not ended yet





GROWTH: EXTENSIVE IN-HOUSE CAPACITY TO SOURCE, ANALYSE & EXECUTE DEALS

DEDICATED SOURCING, EXECUTION AND FINANCING ORGANIZATION WITH PROVEN TRACK RECORD

STRATEGIC DIALOGUE WITH OPERATORS & INVESTORS







Marc Nguyen Dinh Head of French Development



Guillaume TesslerHead of International Development



Helga Camalon

"ON THE GROUND"





Philippe Ingouf Head of Operations France



Valérie Bensiek Asset Manager Germany



Giordano ViganoAsset Manager
Italy



Felipe Pérez Agustín Asset Manager Spain

EXECUTION CAPABILITIES



3 investment managers

real estate and M&A lawyers

technical staff

+ Potential additional support from leading third-party advisors

+

A reinforced team abroad to deliver growth



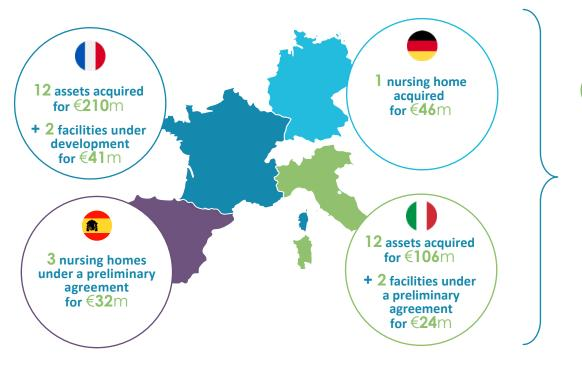
CONTINUOUS INVESTMENT ROLL OUT IN EUROPE IN 2021

As of November 25, 2021

c.€510m

of investment activity

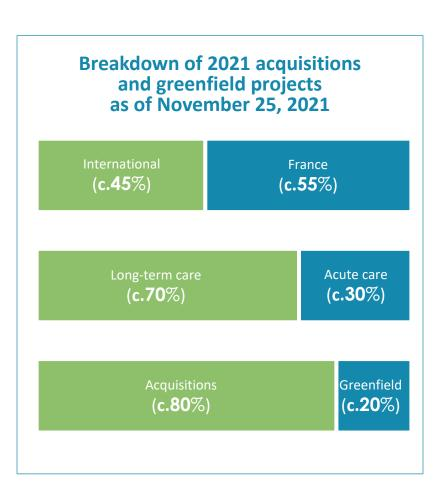
- Acquisitions: 25 assets for €362m⁽¹⁾
- Greenfield projects for €97m
 (7 facilities under agreement or development)
- Extension & refurbishment: €50m(2)













A dynamic year: c.45% international and a new country, Spain, added to the portfolio



A SIGNIFICANT & ATTRACTIVE INVESTMENT PIPELINE, 100% PRE-LET

As of November 25, 2021

27 projects

of which 7 new projects signed in 2021

Total amount of €430 m

Of which **c.€97**m signed in 2021 Of which €344m still to be invested

Yield on $cost^{(2)}$ of 5.4%rental contribution of c.€23 m upon completion



- A pipeline tilted towards international and long-term care, supporting our ambition abroad



2021 DEALS: FULLY REFLECTING OUR GROWTH STRATEGY IN EUROPE (1/2)

ENHANCED LONG-TERM RELATIONSHIPS WITH OUR TENANTS



4th transaction with KOS, the leading nursing home operator in Italy



KOS PORTFOLIO ANNI AZZURI B-FRANCHIOLO (San Remo, Italy)

- Acquisition of a portfolio of 5 nursing homes for €51 m
- Competitive sale & leaseback process
- Long-term relationship enabling Icade Santé to get exclusivity at a very early stage



10th asset acquired from and operated by ORPEA⁽¹⁾



NURSING HOME IN BERLIN OPERATED by ORPEA

- 1 nursing home in Berlin for **€46** m
- Strengthening partnership with ORPEA over the long term

DIVERSIFYING OUR TENANT BASE ABROAD



First transaction with La Villa Group in Italy: 5 assets acquired



DOMUS PACIS NURSING HOME (Aosta Valley, Italy) operated by La Villa Group

- Acquisition of 4 nursing homes & 1 psychiatric facility for €36 m
- La Villa Group: 5th largest operator in elderly care in Italy
 - Currently operating 43 facilities (around 3,400 beds)
 - Italian subsidiary of French group Maisons de Famille



2021 DEALS: FULLY REFLECTING OUR GROWTH STRATEGY IN EUROPE (2/2)

ENTERING SPAIN, THE 4th MOST POPULATED EUROZONE COUNTRY



First transactions in Spain: 3 greenfield projects with Amavir



CIUDAD REAL NURSING HOME, Spain, Amavir

- Off-plan acquisition of 3 new nursing homes in Spain (Madrid, Ciudad Real and Tenerife) for €32m
- Long-term partnership with the Amavir group:
 - Spanish subsidiary of French group Maisons de Famille and Spain's 5th largest operator of care homes
 - Further transactions possible in the future to support Amavir's growth strategy in Spain

EXPANDING INTO THE FRENCH NON-FOR-PROFIT SEGMENT



Acquisition of the real estate of a private not-for-profit hospital in Grenoble



GROUPEMENT HOSPITALIER MUTUALISTE OF GRENOBLE

- Acquisition of a c.33,000 sq.m acute care facility serving the Grenoble metropolitan area for €51 m
- Opening up of opportunities in the private not-for-profit sector (9% of the beds and places in acute care facilities in France, numbering over 20,000 beds)



Diversified deals executed in Europe



2021: INVESTMENT ESTIMATE FULL YEAR

c.€500m

Total estimated investment cash out in 2021⁽¹⁾



c.€100m

New greenfield projects signed in 2021 with expected cash out from 2022 on



Acute Care Facility - Santé Atlantique

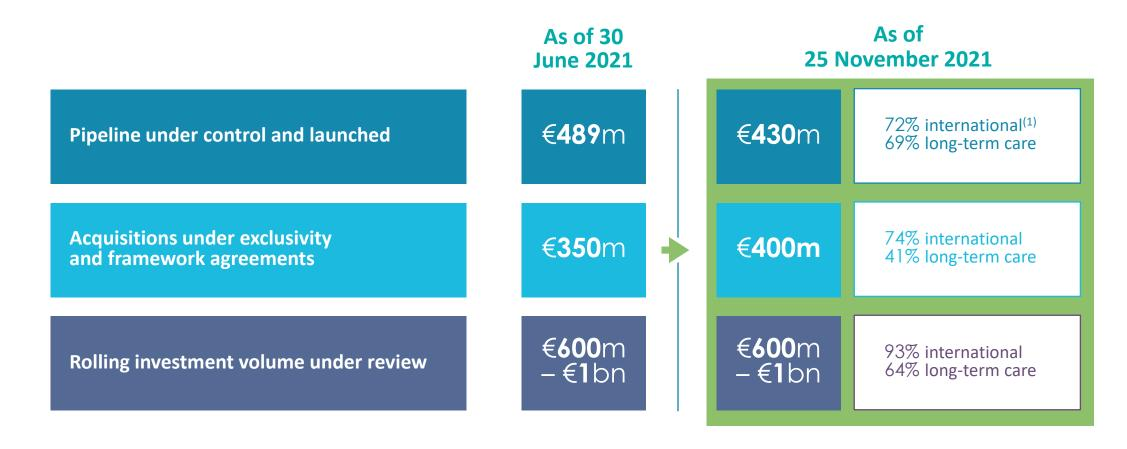


- Above our 2021 guidance of €450m €500m investment volume
- Average annual investment volume confirmed at €600m from 2022 on





A STRONG MEDIUM-TERM GROWTH OUTLOOK



- **+**
- €3bn investment goal by 2025 confirmed
- A solid & lively backlog to support it



FINANCING THE GROWTH: LEARNINGS FROM THE POSTPONED IPO

June 7

Soft Intention to Float

Sept. 10

of Registration
Document by the
French Autorité
des marchés
financiers

Sept. 21

Decision of shareholders to launch IPO

Sept. 30

Order book covered (c.€1bn at 115 €/s.) in an uncertain and volatile market

environment

Decision to postpone IPO: allocable demand

Oct. 6

finally below target

Appetite for healthcare property sector confirmed (115 €/s., premium to NAV⁽¹⁾: 26%) and Icade Santé's business model perceived as robust...

... but an unfavourable market window led to postpone the IPO

Moving forward: continued focus on delivering growth, strengthening further management and governance

HEALTHCARE CONCLUSION

Continuous commitment to growing the healthcare business with a confirmed €3▷n investment objective over 2021-2025

Our goal: the European leadership of the asset class

Building on Icade Santé's expertise, strong tenant relationships and reinforced execution capabilities

Liquidity is still on the roadmap; in the meantime, Icade and Icade Santé shareholders will continue to support growth







RESIDENTIAL MARKET INSIGHT: DEMAND REMAINS STRONG, IN A NEW ENVIRONMENT

A still challenging environment

- Increased time required to obtain building permits especially since the 2020 municipal elections
- Rise in construction costs
- Increasingly stringent CSR requirements

New post COVID-19 customer expectations:

- Preference for more outdoor space
- Demand directed towards the regions with cities served by the

Demand remains strong

buoyed by:

- **Demographic** trends
- Favourable home loan interest rates
- Advantageous government schemes



BLUE DOCK PROJET (Vannes, Morbihan)







2021 FIGURES: ICADE PROMOTION OUTPERFORMS THE MARKET

• Economic revenue

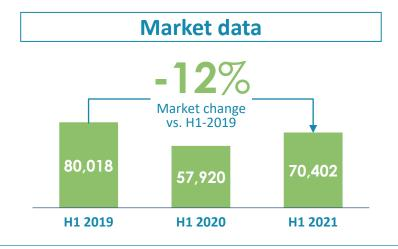
At end of September 2021

+55% Change vs. Q3 2020 +31%
Change vs. Q3 2019



A solid recovery reflected in Icade Promotion's performance

Housing ordersAt end of June 2021







Icade outperforms the market vs. 2019

A further increase in block sales:

- Strong growth in VEFA sales to social housing organisations
- Countercyclical effect of block sales in 2020



Balanced mix of retail & institutional investors

≈50%

Share of institutional investors in orders



A strong sales performance for Icade Promotion thanks to a sustained renewal of the stock & pipeline



ICADE PROMOTION: A GROWING SUPPLY DESPITE A CHALLENGING ENVIRONMENT

Building

Permits (BP)

Market data

+1.8%

BP obtained over 1 year at the end of September 2021 vs. September 2019

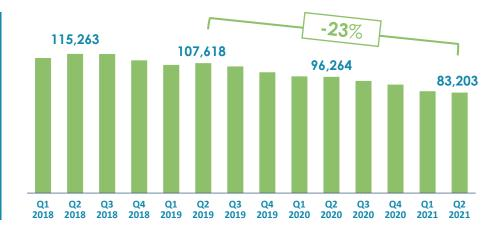


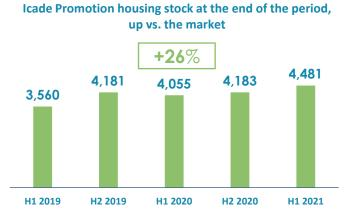
+35%

BP obtained over 1 year at the end of September 2021 vs. September 2019



Housing **Supply**





Icade Promotion: A posture of market share conquest



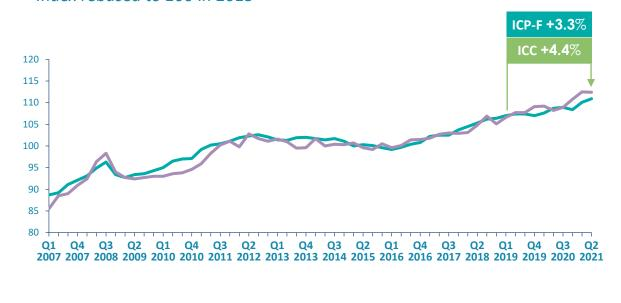
A growing stock to support the execution of the growth roadmap



HIGHER COST PRICE CUSHIONED BY STILL INCREASING SALES PRICES

—— Construction Cost Index (ICC)

Indices of construction costs and prices in Q2 2021
 Index rebased to 100 in 2015



Rising construction costs due to post-COVID-19 sustained global demand for materials driven by China and USA



A quasi-continuous and structural increase, under the effect of the shortage of supply, low rates and metropolisation



Producer Cost Index for Construction (ICP-F)

Icade Promotion is recovering its profitability through favourable market conditions and amortization of structural costs (growing volume); in line with its roadmap



ICADE PROMOTION ROADMAP ON TRACK: GROWTH TRAJECTORY BY 2025 CONFIRMED

Financial Roadmap (by 2025)



7% margin

Strong identified drivers

Capitalising on the local network

21 branches throughout the country



Continued contribution of block sales

40/50%

3

Diversification of the offer: Know-how on large operations

OLYMPIC GAMES ATHLETES VILLAGE (Saint-Ouen, Seine-Saint-Denis)



4

New solutions adapted to changes in demand

CHEZ SOI

URBAIN des BOIS

Focus on prime office projects



6

Teams dedicated to the transformation of the city

At building level



At neighborhood level



BUSINESS CASE #1: NEUILLY CONVERSION OF A COMMERCIAL BUILDING INTO HOUSING





1

2

3

4

January 2022
Building permit filing

February 2022
Acquisition of the commercial building by IP

January 2023 Start of Work July 2025 Completion



164
Housing units

€210m
Expected total revenue⁽¹⁾

>14% Margin

Labels & certifications:

- NF Habitat HQE
- BBC Effinergie
- BiodiverCity



A new process to transform the city: numerous opportunities to create value

BUSINESS CASE #2: EQUINOVE POTENTIAL CONVERSION OF OFFICES INTO HOUSING





Value add acquisition by the Office Property division in Q2 2021



2 office assets: **64,700** sq.m

100% Occupancy rate (Renault)

4.1 years **WALB**

Potential redevelopment into housing in the medium term, in synergy with Icade Promotion⁽¹⁾

Exemple of a potential project



2,000 Housing units to be completed by 2032



- Know-how for large-scale projects
- Synergies with Icade Office Investment business is a competitive advantage

WELL ON TRACK FOR 2022 AND BEYOND INVESTOR DAY - NOVEMBER 29TH, 2021



Solid fundamentals in a supportive environment

sustained recovery to continue

Icade Promotion's forward indicators well oriented

(controlled land portfolio and backlog)

Total expected potential revenue⁽¹⁾: €**7.0**bn in the five coming years

Growth roadmap to 2025 confirmed: €1.4▷∩ **revenue, 7**% **margin**







LOW CARBON by ICADE



OUR LOW-CARBON STRATEGY RAMPED UP IN FEBRUARY 2021

PROPERTY DEVELOPMENT

100% of offices over 5,000 sq.m and 50% of homes to obtain the E+C- label with an E2C1 rating in 2022⁽¹⁾

OFFICE INVESTMENT

-45% reduction in carbon intensity between 2015 and 2025 (in kg CO₂/sq.m/year), in line with a 1.5°C pathway

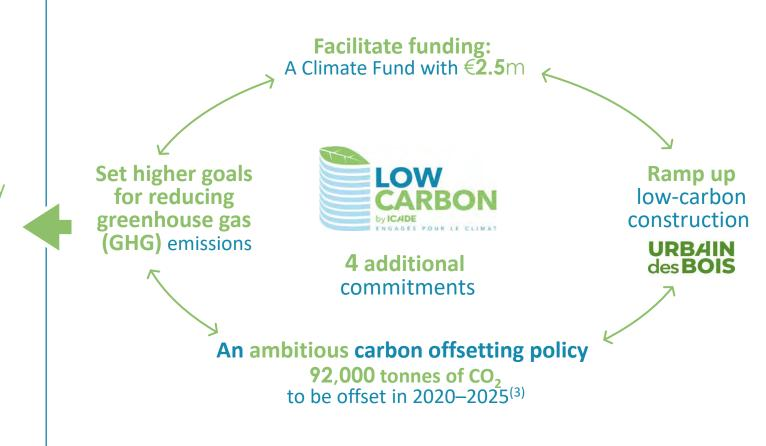
HEALTHCARE INVESTMENT

Define an **energy and carbon reduction trajectory** for the facilities in the portfolio **WB2C**⁽²⁾:

- French portfolio by 2021
- International portfolio by 2022

CORPORATE

Set an example and reduce our carbon footprint by getting employees involved





A proactive and ambitious CSR policy that covers all business lines



ICADE REDUCED ITS CARBON FOOTPRINT IN 2020: -18% vs. 2019

Icade's total emissions in 2020⁽¹⁾



PROPERTY DEVELOPMENT

of CO₂ emissions from building construction (materials, transport of construction waste)(3) Scope 3



OFFICE INVESTMENT



of CO₂ emissions from energy consumption by office tenants and building construction(2) Scopes 1, 2 and 3

HEALTHCARE INVESTMENT

25%





of CO₂ emissions from energy consumption by healthcare facility operators and building construction Scope 3

CORPORATE



of CO₂ emissions from energy consumption by buildings occupied by Icade employees in addition to their commuting Scopes 1, 2 and 3



Lower carbon footprint: not only due to a lower 2020 construction volume but also to the implementation of our strategy

⁽¹⁾ Total scope 1 = 1%, scope 2 = 2%, scope 3 = 97%

⁽²⁾ As the Office Property Investment Division had no uncompleted construction projects for which a work order had been approved, emissions from construction were zero for this segment in 2020 (3) Excluding new builds developed for Icade's Property Investment Divisions

OUR 3 BUSINESS LINES HAVE ACHIEVED CONCRETE RESULTS





Icade strongly reduced its carbon intensity (in kg CO₂/sq.m/year) between 2015 and 2020





•

ORIGINE – Nanterre

WOOD ART - Toulouse





-40%



-27%



PROPERTY DEVELOPMENT
-14%

→ Icade is committed to and well on track towards a 1.5°C pathway⁽¹⁾

OFFICE: ALREADY ALIGNED WITH A 1.5°C PATHWAY





-45%

Goal of reducing the carbon intensity of buildings between 2015 and 2025



Reduction in CO₂ emissions between 2015 and 2020

Measures taken: significant investments

€55m between 2017 and 2021

- Work plan: renovations, energy-efficient equipment, energy switches
- Renewable energy (landlord)
- Environmental committees with tenants

•

Completed buildings reflect the highest standards



ORIGINE – Nanterre



PULSE – St Denis



FRESK – Paris 15th District / Issy-Les-Moulineaux

C.€100m between 2022 and 2025, to be agreed upon with tenants

- Work plan ramped up
- Helping reduce energy use and keep energy costs down, renewable energy (tenants)
- Leases that include climate criteria













by ICADE



The 2022–2025 low-carbon investment plan will allow Icade to remain a low-carbon best-in-class player in office property investment

ICADE SANTÉ COMMITTED TO A LOW-CARBON STRATEGY WITH TENANTS





-27%

Reduction in CO₂ emissions between 2015 and 2020

Defining more ambitious energy & carbon performance objectives

2021 – For French portfolio 2022 – For international portfolio €40m to €50m to be invested between 2022 and 2025⁽¹⁾

Case Study

BELLERIVE-SUR-ALLIER (bordering Vichy)

- Vefa acquired in October 2021
- A 5,360-sq.m, 110-bed nursing home operated by ORPEA
- HQE Excellent certification and E2C1 label
- An Alzheimer's Care Unit (ACU) and balneotherapy to ensure specialised care

Measures taken:

- Retrofit building envelopes to improve their energy performance
- Certification of 100% of new-build projects >4,000 sq.m with a minimum rating (HQE Very Good, BREEAM Very Good, LEED Silver)
- Pilot projects awarded E+C- label
- Tenant support: CSR committees



V.E awarded Icade Santé a score of 63/100 and an A1 rating placing Icade Santé among the top 5% of the highest-ranking companies in the "Financial Services – Real Estate Europe" sector



ICADE PROMOTION: RAMP UP LOW-CARBON CONSTRUCTION





-14%

Reduction in CO₂ emissions between 2015 and 2020

Measures taken:

- Carbon impact assessment performed during the design phase for 100% of projects since January 1st, 2021
- Low-carbon energy sources, biosourced materials, low-carbon concrete, refurbishments
- Scaling up low-carbon innovations

Tangible achievements

>475,000 sq.m

of timber construction projects completed or under development⁽¹⁾



Creation of a property development subsidiary promoting responsible housing, dedicated to timber construction and home personalisation





Creation of a solution to refurbish and convert offices into homes



Impact of a refurbished asset vs. a new-build asset (RT2012): -30% to -40%⁽²⁾



Low-carbon by Icade: an opportunity for business





A CSR POLICY RECOGNISED BY ESG RATING AGENCIES...

CLIMATE CHANGE	NON-SPECIAL	ISED	REAL ESTATE			
A- rating in the top 24% worldwide "Leadership" status LECOP DRIVING SUSTAINABLE ECONOMIES	Ranked 3 rd out of 440 listed real estate companies worldwide Score: 7.3 /100 (inverted scale)	SUSTAINALYTICS	"Sector leader" status in the category of listed div in Europe with properties now their tenants			
	Score: AA (on a scale ranging from CCC to AAA)	MSCI	Score: 83 /100	G R E S B * * * * * 2021		
	"Prime" status in the top 10% of real estate companies worldwide	ISS ESG ⊳	"Gold" rating for the quality of	EPRA SBPR		
	Ranked 4th out of 90 companies in Europe in the real estate sector Score: 64 /100	V.E	non-financial reporting since 2015	GOLD		



Icade is improving and maintains its leading position atop 2021 rankings from ESG rating agencies

AND NEWS MAGAZINE LE POINT...





les plus re Le palmarès 2022 des entreprises les plus responsables de France Tang Nom de l'entreprise Secteur d'activité Nom de l'entreprise Secteur d'activité Secteur d'activité 83,4 74,6 44 Rémy Cointreau Agroalimentaire Medias et communication 83,3 Automobile 74,5 Icade Immobilier Construction aéronautique ferroviaire 82.6 46 Generali Assurances 74,5 74,4 47 LVMH Habillement et accessoires 82.5 Groupe TF1 Médias et communication Produits de beauté et hypiène 48 EDF 74,2 Energie et environnement 82,5 Medias et communication 82,2 **Thales** Construction aéronautique, ferroviaire, 74,2 matériel électrique et hardware navale et autres véhicules Construction aéronautique ferrovaire 74,1 matériel électrique et hardware navale et autres véhicules 52 Boiror 74,1 L'Oréal Produits de beauté et hygiène Banques et services financiers 81,1 Banques et services financiers 53 Rexel Commerce, distribution 73,9 54 Amadeu 73,9 Groupe M6 Médias et communication Services aux entreprises 80.8 T, informatique et télécommunications Médias et communication 80,7 55 Vivendi Médias et communication 73,7 80,6 73,6 Nexans Equipements électroniques matériel électrique et hardware 57 Getlink Transports et logistique 73,6 matériel électrique et hardware 73,4 58 Valloured Matériaux de construction, industrie lourde matériel électrique et hardwars 59 Axa 73.4 der Electric 80,6 Equipements électroniques 73,4 80.4 matériel électrique et hard 61 Rothschild & Co 73,1 IT informatione et télécommunications 80.7 62 Air France-KLM Group Transports et logistique 73.1 Santé et pharmacie Banques et services 1 73,1 63 Nexity 18 Sopra Steria Group IT. Informatique et télécommunications 79.8 73,1 79.7 Habillement et accessoires Equipements électroniques. natériel électrique et hardware 65 RATP 73 20 SAP IT informatione et télécommunications 79.4 66 Accor Hötellerie-restauration 73 21 Roberte Produits de beauté et hygiène 79,2 67 Groupe Carrefour 73 Commerce distribution 22 Worldlin 79,2 Construction aéronautique, ferrovaire, 73 23 Bolloni Transports et logistique 78.7 navale et autres véhicules 24 Kering Habillement et accessoires 78,6 69 Engle 72,9 Énergie et environnement 77,8 70 Groupe ADP Transports et logistique 72,9 26 Haisons du monde Commerce distribution 77.8 72,8 27 Eutelsat 77,6 71 Renault IT, informatique et télécome 72 Groupe Casino Commerce, distribution 72.7 28 Insen Sinté et résamacie 77 A 77,3 73 JCDecaux Médias et communication 72,7 29 RNP Pariha Rangues et services financiers 74 Suez Energie et environnement 72,6 Banques et services financiers 77,1 31 Merck Santé et pharmacie 76.8 75 STMicroelectr Equipements electroniques: 72.2 matériel electrique et hardwi 32 Danon 76.7 Agroalimentaire 76 Kaufman & Broad 33 Philips 76,5 Construction aéronautique, ferrovisire, navale matériel électrique et hardware 72 34 Groupe BPCE Banques et services financiers 76,2 78 Eramet 71,7 35 Tarkett 76,1 79 Groupe Eiffac BTP et construction 71.5 36 Bayer Industrie chimique 75.9 80 Aptar 71.3 75,9 Santé et pharmacie ravale et autres véhicules 71,3 81 Sogefi Group Automobile 38 Plastic Omnium Automobile 75,7 71,2 Produits de beauté et hygiene Santé et pharmacie 71,1 83 Saint-Gobai 40 Arkema leekectrie rhimieuw Matériaux de construction, industrie tourde 84 Bic Automobile Banques et services financiers 74,9 85 ING Bank 70,9 IT. informatique et télécommunications Commerce, distribution 70,8 43 Capgemini 74,7 86 Groupe LDLC

68 | 18 novembre 2021 | Le Point 2571

Icade attractiveness reinforced!



Carbon intensity/sq.m significantly reduced across our 3 business lines and anticipation of upcoming French and European regulations

The 2022–2025 low-carbon investment plan will allow Icade to remain a low-carbon best-in-class in the real estate sector

Innovative low-carbon construction solutions Responsible carbon offsetting approach

Low-carbon for Icade is not only an ESG priority: it's a business opportunity (Edenn, Urbain des bois, Afterwork,...)

Our ESG ratings have improved... and we will continue our efforts to stay best-in-class









ICADE: A STRONG DIVERSIFIED BUSINESS MODEL...

A resilient NCCF



Only one year to get back to pre-crisis level

- 2021 NCCF: very close to 2019 (in million euros)
- NCCF per share: 2022 will be up compared to 2019⁽¹⁾

A stable LTV ratio



Strong balance sheet, limited impact of crisis on LTV

Resilient valuation: even up for Healthcare



- ... Which enabled us to get through the crisis with limited financial impact
- Liquidity of Icade Santé will allow Icade to lower its LTV ratio



A BUSINESS MODEL DEDICATED TO GROWTH AND VALUE CREATION...







Offices

- 15 completions: value creation of c.€450m
- Value add acquisitions: c.€370m



å ⊞H

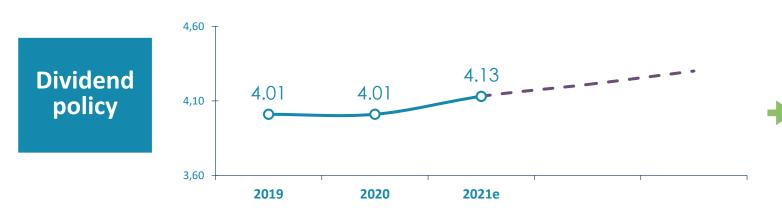
Healthcare

Investments & acquisitions: €1.5bn

Dynamics of the 3 business lines financed by:

- Office disposals: €1.6bn
- Capital increases in Icade Santé:
 c.€650m financed by Icade and minority shareholders (new equity: c.€210m)

... WHICH ENABLED ICADE TO DELIVER ATTRACTIVE RETURNS TO ITS SHAREHOLDERS



Regular growth to be expected

• +3% expected in 2021

Dividend yield

5.8% on average over the period



FINANCING & LTV: DETAILS BY BUSINESS LINE

As of June 2021 In €bn	Icade Group	Icade Santé	Icade	A coherent split of the LTV ratio in line with the risk profile of each business line
Debt	6.5	2.2	4.3	
GAV	15.6	6.4	9.9	€9.9 bn: GAV excluding value of Icade Santé
LTV (legal entity)	40%	34%	Non relevant	albeit part of Icade's debt dedicated to finance the equity of Icade Santé (more than €1 bn since 2011)
LTV Economic allocation	40%	42/43%	<35%	 Economic allocation⁽¹⁾ Icade's LTV (Office & Dev.): <35% Healthcare LTV: >40%

→ Current LTV ratios are already adapted & adjusted by business line



A SOUND AND SUSTAINABLE FINANCIAL STRUCTURE TO SUPPORT OUR ROADMAP

Sound debt indicators

Average debt
maturity: >6 years
(as of June 30, 2021)

Average cost of debt: 1.35%

(at an all-time low as of June 30, 2021)

A conservative hedging policy:

>95% in 2021; >80% over the next 3 years relevant in the current context

Credit rating of Icade and Icade Santé:
BBB+, stable outlook

January 2021 bond issue: €600m, 10 years, coupon of 0.625%

Ramping up in sustainable finance

New Green Financing Framework with even more ambitious criteria c.€2.5▷∩ assets eligible to be financed by green instruments

- Transformation of the €600m 2021 bond into Green bond⁽¹⁾
- Room for applying the *Green Financing Framework* for future issues



E3C2 rating, HQE Excellent, BBCA V3, LEED Gold & BREEAM Excellent

Icade financially equipped to further develop its business



DYNAMIC AND ATTRACTIVE FINANCIAL TARGETS FOR EACH BUSINESS LINE



Office **Investment Division**





Healthcare Investment Division



- Disposal plan:
 - **≈**€**500**m/€**600**m per year
- Opportunistic acquisitions and investment in a secured pipeline
 - **→**2021/2025 investment plan:

≈€[1.5-1.7]bn

2021/2025 growth ambition

€3.0bn

€600m per year

Roadmap by 2025

• **Revenue**: **€1.4**bn

• Margin: **7**%

Additional and growing NCCF

- Icade's financial roadmap well on track
- 2020/2025 NCCF CAGR: $+4.5\%^{(1)}$, back to pre-crisis ambition



SHORT-TERM OUTLOOK: FY 2021 GUIDANCE RAISED

Guidance announced on February 22, 2021

Updated guidance as of July 2021

2nd Updated Guidance⁽¹⁾

2021 Group NCCF per share Up ≈+3%, excluding impact of 2021 disposals

Up ≈+6%, excluding impact of 2021 disposals

≈+3% incl. impact of 2021 disposals

Up ≈+8%, excluding impact of 2021 disposals ≈+5% incl. impact of 2021 disposals

Healthcare Property Division

2021 NCCF target confirmed +: above **€251**m

Current 2021 dividend policy: up +3%

(Final proposal by the Board to the AGM in February 2022)







Icade businesses are more than resilient: FY 2021 guidance raised once again

Each business line has a clear roadmap, integrating the new challenges of the post COVID-19 environment

CSR and our low-carbon strategy will contribute to the performance to be delivered by Icade in the coming years

Our balance sheet is really sound Liquidity of Icade Santé will strengthen it even more

Post crisis periods are time of opportunities: Icade is in a position to seize them!











AFTER 2020, TAKE-UP IS PICKING UP WITH NEW STANDARDS

A rebound of take-up backed by enhanced macro-economic perspectives

TAKE-UP IS GRADUALLY RECOVERING

Take-up in million sqm in the Paris Region



EMPLOYMENT IS EXPECTED TO STRENGTHEN

Total employment in the Paris Region (yearly growth and in thousand jobs)

2011 - 2019	2020	2021 ⁽¹⁾	2022 (1)	2023 (1)
+0.7%	-1.1% -70	+0.7 % +47	+1.0%	+1.3%

AND INDEXATION IS SUSTAINED BY INFLATION

revenues		2016-2019 Average	2020 average	2021 Q2	2022-2023 avg outlook
of Office re	ILAT	+1.5%	-0.1%	+1.9%	+1.9%
>75% 0	ICC	+1.9%	+1.3%	+3.9%	+0.8%

Where is the office market most active so far?

LARGE TRANSACTIONS ARE BACK (ALBEIT A BIT SMALLER)

Count of transactions > 5,000 sqm in the Paris Region



CENTRALLY LOCATED & HIGH-QUALITY ASSETS

Market segments closest to their 10 year average take-up in the Paris Region

	0	10-year av f 9-month		How does 2021 9M compare?		
	Thou	ısand sqm	% New	All assets	New assets	
0	Paris CBD	278	19%	-1%	+27%	
2	La Défense	119	41%	-2 %	+35%	
3	Rest of Paris (< 5k sqm)	167	11%	-12 %	-35%	
4	Inner Rim (< 5k sqm)	119	11%	-16%	x2	
5	Western Crescent	369	36%	-24%	-16%	



ICADE WELL ON TRACK FOR 2022 AND BEYOND

INVESTOR DAY - NOVEMBER 29TH, 2021



HEADLINE RENTS FOR THE HIGHEST QUALITATIVE ASSETS – SUCH AS ICADE'S – ARE RESILIENT

Prime rent

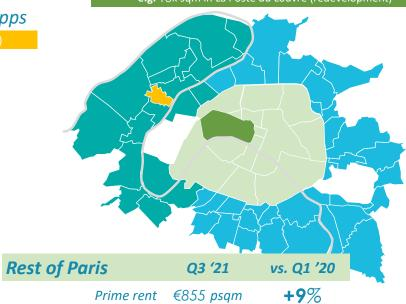
Incentives

Vacancy rate

Avg rent (new)

La Défense	Q3 '21	vs. Q1 '20				
Prime rent	€545 psqm	+3%				
Avg rent (new)	€493 psqm	+4 %				
Incentives	30%	+3 pps				
Vacancy rate	13.6%	+8.2 pps				
e.g. 24k sqm in ERIA (new) and 10k sqm in TRINITY (new)						

Paris CBD	Q3 '21	vs. Q1 '20
Prime rent	€915 psqm	+6%
Avg rent (new)	€824 psqm	+5%
Incentives	17%	+6 pps
Vacancy rate	4.0%	+2.4 pps
e.g. 15k sam in La Poste	du Louvre (redevi	elonment)



€515 psqm

18%

4.7%

e.g. 6k sqm in PARIS BIO PARK (redevelopment)

+2%

+6 pps

+1.7 pps

Inner Rim	Q3 ′21	vs. Q1 '20
Prime rent	€400 psqm	-2 %
Avg rent (new)	€331 psqm	-4 %
Incentives	25%	+5 pps
Vacancy rate	10.3%	+3.9 pps
eσ 14k sam in H2B (r	edevelonment in '	St-Ouen)

Outer Rim	Q3 '21	vs. Q1 '20
Prime rent	€310 psqm	+3%
Avg rent (new)	€220 psqm	+3%
Incentives	23%	+5 pps
Vacancy rate	4.9%	-0.6 pp
001	- 1. 1	

e.g. 28k sqm in Campus Dassault (new build in Vélizy)

Western Crescent	Q3 ′21	vs. Q1 '20
Prime rent (Neuilly)	€ 610 psqm	+8%
Avg rent (new)	€ 397 psqm	=
Incentives	28%	+2 pps
Vacancy rate	13.0%	+2.6 pps
e.g. 14k sam in FRES	K (redevelopment	in Issy)

IMMOSTAT SECTORS

IIVIIVIC	STAT SECTORS
	Paris CBD
	Rest of Paris
	La Défense
	Western Crescent
	Inner Rim
	Outer Rim



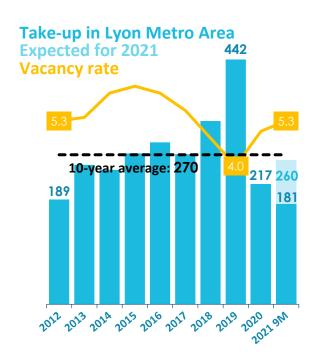
Marseille

LYON AND MARSEILLE: TWO VERY DYNAMIC REGIONAL MARKETS FOR ICADE

Lyon 🔾

Lyon **5**% of Office revenues A swift return to the long-term level of take-up for the main regional market

- **Take-up** is within reach of the 10-year average
- **Limited rise of vacancy** and less speculative developments
- **Prime rent back** to its highest level in *la Part-Dieu*





Marseille A resilient office market with limited new supply in EuroMed **2**% of Office revenues

- Take-up remained very stable over the decade
- **Supply renewal** as 2nd hand vacancies are down by 21%
- Activity in EuroMed has slowed due to scare new supply





Prime rent. only in

Euromediterranée

over a year

71



72

INVESTMENTS IN FRANCE REMAIN SOLID AND ATTRACTIVE

Lower volumes in range with pre-COVID-19 years

€15bn invested over 9 months, down by 17% over a year mostly because of Q1 (pre vs. post COVID-19)

Offices remain the main investment in France

59% of investments in Offices with a dynamic regional market (+21% with €2bn) and growing appetite for logistics (+34%)

Foreign investors are very active

At Q3, domestic players are down to 57% while North Americans rise to 22%, Germans stand at 9% and Korean funds are back

Prime yields still under pressure

76% of core strategies for Office investments in the Paris Region Yield compressions in logistics and in the regional office markets

Direct Real Estate Investments in France (Commercial Real Estate, € bn)



Investors are more and more selective with a focus on core offices and diversification opportunities (urban logistics, healthcare, data-centres...): Icade's disposal plan will also benefit from those trends

Sources: BNP Paribas Real Estate / CBRE

INVESTOR DAY - NOVEMBER 29TH, 2021



BUSINESS CASE #4 - M FACTORY: VALUE CREATION IN THE HEART OF MARSEILLE EUROMED

Construction of a new office building on a land reserve and residential development in group synergy





Q4 2017

La Belle de

Acquisition of the land reserve for **€12**m

Q1 2021 **Q3 2021**

Disposal Planning of a plot permission of land granted to Icade Promotion for a residential program

Q4 2021

Beginning of construction works

Q3 2023 Completion

of the office building



- **Disposal of a plot of land to Icade Promotion** for the development of 129 residential units (group synergy)
- Public transportation:
 - 2 min walk from







15 min walk from Gare TGV Marseille Saint-Charles



M Factory La Joliette Saint-Lazare Sain **Joliette** La Jol Marseille Saint-Charles Le Panier Hôtel de Vil Thiers Marseille Noailles

La Villette

- Potential rent: €1.8m
- Total investment: €27m / YoC: 6.6%
- Expected equity IRR: 12-14%



DEVELOPMENT PIPELINE AS OF SEPTEMBER 30, 2021

Project name	Location	Type of works	In progress	Property type	Estimated date of completion	Floor area (sq.m)	Rental income (€m)	YoC ⁽¹⁾	Cost ⁽²⁾ (€m)	Remaining to be invested > Q3 2021 (€m)	Pre-let
FRESK	Southern loop	Refurbishment	√	Office	Q4 2021	20,567			233	10	67 %
B034	Paris, 19 th district	Refurbishment	√	Hotel	Q4 2022	4,826			41	20	100%
JUMP (ex-ilot D)	Portes de Paris	Construction	√	Office/Hotel	Q1-Q3 2023	18,782			94	62	19%
Grand Central	Marseille	Construction / VEFA	√	Office	Q3 2023	8,479			35	25	-
PAT029	Paris, 19 th district	Refurbishment	Χ	Office	Q4 2023	11,532			97	43	-
M FACTORY	Marseille	Construction	Χ	Office	Q3 2023	6,000			27	19	-
EDENN	Nanterre	Refurbishment	Χ	Office	Q2 2025	30,587			225	170	57 %
ATHLETES VILLAGE	Saint-Ouen	Construction / VEFA	✓	Office/ Business premises	Q1 2026	12,404			61	57	-
TOTAL PROJECTS STA	ARTED					113,177	43.4	5.3%	813	406	40%
TOTAL NOT COMMIT	TED PROJECTS					57,082	17.1	5.3%	323	189	-
TOTAL PIPELINE						170,259	60.6	5,3%	1,136	595	-

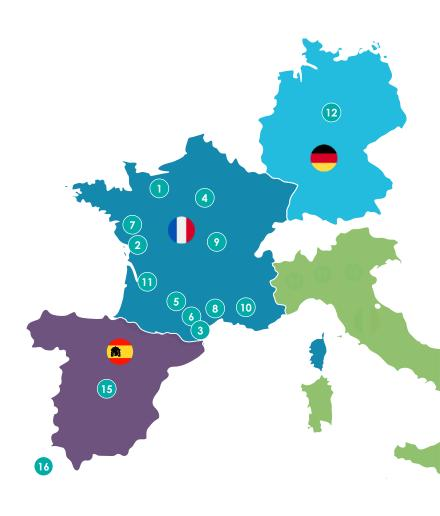


- A development pipeline with an attractive YoC of 5.3%
- 2 projects to be completed by the end of 2022, 70% pre-let



DETAILED PIPELINE OF COMMITTED AND FULLY PRE-LET PROJECTS

		Туре	Operator	Region/town	investme	Total ent ⁽¹⁾ (€m)	Remaining to be invested (€m)	Completion
			<u>.</u>			430	344	
Fi	ance				0	173	95	
0	Le Parc polyclinic	Extension	S ELSAN	Caen		21	1	2022
2	Saint-Charles PAC facility	Extension	SISIO	La-Roche-sur-Yon		14	4	2022
3	Saint-Roch polyclinic	Extension	ELSAN	Cabestany		10	1	2022
4	Jones Marins PAC facility (2)	Development	KORIAN	Le Perreux		21	8	2022
5	Blagnac PAC facility (2)	Development	KORIAN	Blagnac		15	6	2022
6	Saint-Pierre private hospital	Extension	ELSAN	Perpignan		9	2	2022
7	Brétéché private hospital	Refurbishment	S ELSAN	Nantes		7	4	2022
8	Pic Saint-Loup PAC facility	Extension	Charle	Saint-Clément-de-Rivière		9	7	2022
9	Nursing home	Development	ORPEA	Bellerive-sur-Allier		17	17	2022
10	Nursing home	Development	KORIAN	Salon-de-Provence		24	20	2023
1	Saint-Augustin private hospital	Extension	ELSAN	Bordeaux		26	25	2024
0	utside France					257	249	
12	Tangerhütte nursing home	Refurbishment	EMVIA LIVING	Germany (Tangerhütte)		8	0	2021
13	ALBA portfolio (6 nursing homes)	Development	GHERON	Italy (Cesano, Senago, Arese, Vigonza, Planiga, Mestre)	0	128	128	2022-2024
14	Portfolio of 4 nursing homes	Development	GHERON	Italy (Piedmont, Veneto, Lombardy)	()	65	65	2022-2024
15	Portfolio of 2 nursing homes	Development	🚧 amavir	Spain (Madrid, Ciudad Real)		22	22	2022 - 2023
16	Tenerife nursing home	Development	🚧 amavir	Spain (Tenerife)		10	10	2022 - 2023
D	KOS portfolio	Development	K()S	Italy (Parma, Castel Maggiore)	0	24	24	2023



⁽¹⁾ Cost including the fair value of land, cost of works and carrying costs

LOW-CARBON, A TOP PRIORITY...





A global issue

Keeping global temperatures from rising more than **2°C**, with an ideal target of **1.5°C**

(Paris Agreement & National Low-Carbon Strategy)

The critical role of the real estate industry

25%

of CO₂ emissions in France come from the real estate sector Tightening regulations

Éco Énergie Tertiaire, France's energy efficiency initiative for service sector properties:



Reduction in energy consumption⁽¹⁾

-60% by 2050

French 2020 Environmental Regulations:



Energy & carbon performance thresholds for new buildings

A priority for our stakeholders

- Customers
- Shareholders and investors
- Employees
- Local authorities
- Suppliers & partners

... AND AT THE HEART OF OUR PURPOSE:

"DESIGNING, BUILDING, MANAGING AND INVESTING in cities, neighbourhoods and buildings that are innovative, diverse, inclusive and connected with a reduced carbon footprint. Desirable places to live and work. This is our ambition. This is our goal.

This is our Purpose."



Environmental challenges firmly embedded in our strategy & DNA

INCREASINGLY STRINGENT REGULATIONS







Carbon neutrality goal for the construction industry in 2050 and -49% in 2030 vs. 2015 Éco Énergie Tertiaire, France's energy efficiency initiative for service sector properties

Reduce the energy consumption of the existing service sector properties

(Office and Healthcare Investment Divisions)

- **-40**% by 2030
- **-50**% by 2040
- **-60**% by 2050



- Carbon footprint through life cycle analysis
- Requirements to be gradually tightened until 2030 in terms of the carbon footprint of construction materials, energy consumption and in-use carbon footprint
- Comfort during the summer months and resilience
- Applicable in January 2022 for new-build housing

A CLEAR STRATEGY: FROM MEASUREMENT TO OFFSETTING, THROUGH HIGHER GOALS FOR EACH BUSINESS LINE







Measure our carbon footprint



2

Avoid/reduce emissions to move towards a 1.5°C pathway



A continuous improvement process

Healthcare Investment Office Investment and Corporate (1) and Property Development The business is being aligned Creation of with a 1.5°C pathway The business is aligned a Climate with a 1.5°C pathway **BIGGER PUSH: Fund: €2.5**m • Timber construction business unit starting in **OFFSETTING REMAINING** • At Home Naturally housing solution **CARBON EMISSIONS** 2021 Help healthcare facility operators improve their energy performance

In addition to its carbon reduction efforts, Icade has implemented a policy to offset its residual emissions locally solely for its operations already in line with a 1.5°C pathway







Funds to be allocated: €2.5 M starting in 2021 to finance the transition and carbon offsetting

- Innovative, sustainable low-carbon solutions that are easily replicable in all of our projects
- Supporting our customers and launching pilot projects
- Carbon offsetting in France with the Low-Carbon Label
 - A tool designed to help us step up our efforts

LOW CARBON by ICADE



STEPPING UP CLIMATE COOPERATION WITH OUR CUSTOMERS

Leases with climate criteria: based on COMMITMENT, PARTNERSHIP, ADAPTABILITY & MONITORING



A new-generation lease for optimal climate coordination with our tenants

Leases with climate criteria provide a framework allowing:

- A clear, shared commitment to minimise the environmental impact
- Alignment with France's energy efficiency initiative for service sector properties and compliance with the Paris Agreement as success factors
- The organisation of an additional climate contribution to develop carbon sinks

New services: renewable energy and group purchasing of energy

Organising energy supply for our tenants:

- 100% renewable, local and traceable energy which promotes the creation of additional energy generation capacity
- Icade and its tenants negotiate utility rates together to reduce costs



Origine in Nanterre

66,000 sq.m of offices with a hybrid wood and concrete structure, **36**% wood, **5,000** sq.m of green spaces

889 kg $CO_{2}/sq.m$

The largest project in France with the E3C2 label Bearing the BiodiverCity label

Other labels: BBCA Excellent, HQE Excellent, BREEAM Outstanding, LEED Gold, Effinergie BEPOS, NF HQE Biosourced building, Wiredscore Platinum, R2S 3*, Well, Ready to OsmoZ

An energy mix that will allow Technip Energies to consume 20 to 25% less energy compared to its former premises



ICADE'S CONTRIBUTION TO THE FIGHT AGAINST CLIMATE CHANGE





92,000 tonnes of **CO₂** financed between 2020 and 2025



Icade has got a head start and is already offsetting its residual emissions calculated up to 2025⁽¹⁾

Committed partners











Focus on Forestry (80%) and agricultural projects (20%)



Le Bois des Petites Charmes

Bourgogne-Franche-Comté region

Reforestation of 12 hectares, representing 1,840 tonnes of sequestered CO₂ emissions

An unwavering approach

- Complementary
- Reliable
- Local
- · With both social & environmental benefits





Sustainable and responsible offsetting policy

ICADE WELL ON TRACK FOR 2022 AND BEYOND INVESTOR DAY - NOVEMBER 29TH, 2021

INNOVATION: CONCRETE LOW-CARBON SOLUTIONS AT EVERY LINK IN THE REAL ESTATE VALUE CHAIN





